

## RIDGE VIEW OF PRP CHIMNEY WITH INSULATED, FLAT CEILING

FRAMING DPENING:		NOTES:
CHIMNEY SIZE:	ROUGH SIZE OPENING ("X")	FASTEN CHIMNEYS INTO PLACE USING #12 x 3 1/2" LONG WOOD SCREWS
24" PRP CHIMNEY 30" PRP CHIMNEY 36" PRP CHIMNEY	26-1/4"×26-1/4" 30-1/2" × 30-1/2" 38-1/4"×38-1/4"	ABOVE DETAILS FOR SALES PURPOSES ONLY. SEE DETAILED FRAMING DRAWINGS FOR MORE INFORMATION.

FAROMOR A W CANARM' COMPANY

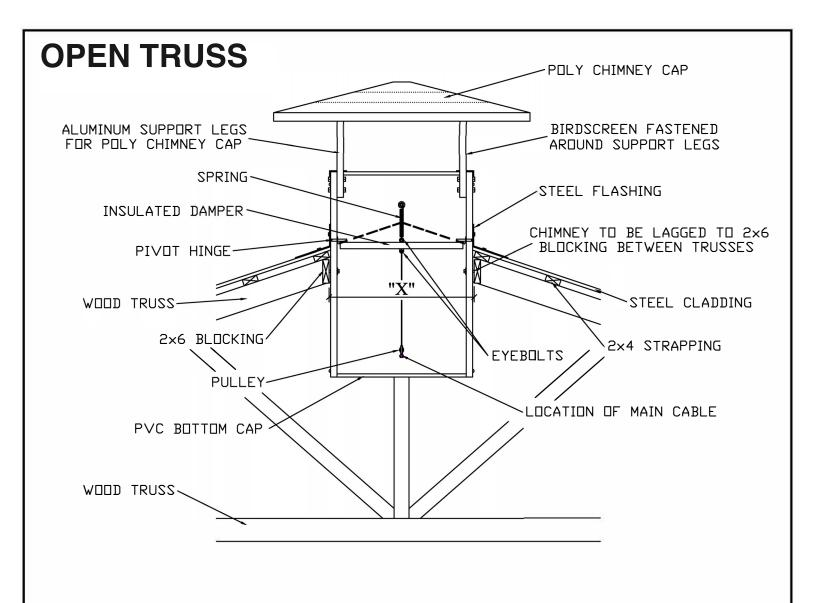
#7686 Concession 16, RR 4 Arthur, ON, Canada N0G 1A0 Tel: (519) 848-3910 TITLE:

RIDGE MOUNTED PRP CHIMNEY WITH INSULATED, FLAT CEILING

PROJECT / OWNER:

DRAWN: FEBRUARY 2004

DWG. FILE: 05-FRP-RIDGE-FLAT



RIDGE	VIEW	OF PRP	<b>CHIMNE</b>	V

FRAMING DPENING:		NOTES:		
CHIMNEY SIZE:	ROUGH SIZE OPENING ("X")	FASTEN CHIMNEYS INTO PLACE USING #12 x 3 1/2" LONG WOOD SCREWS		
24" PRP CHIMNEY 30" PRP CHIMNEY 36" PRP CHIMNEY	26-1/4"×26-1/4" 30-1/2" × 30-1/2" 38-1/4"×38-1/4"	ABOVE DETAILS FOR SALES PURPOSES ONLY. SEE DETAILED FRAMING DRAWINGS FOR MORE INFORMATION.		

FAROMOR AWCANARM' COMPANY

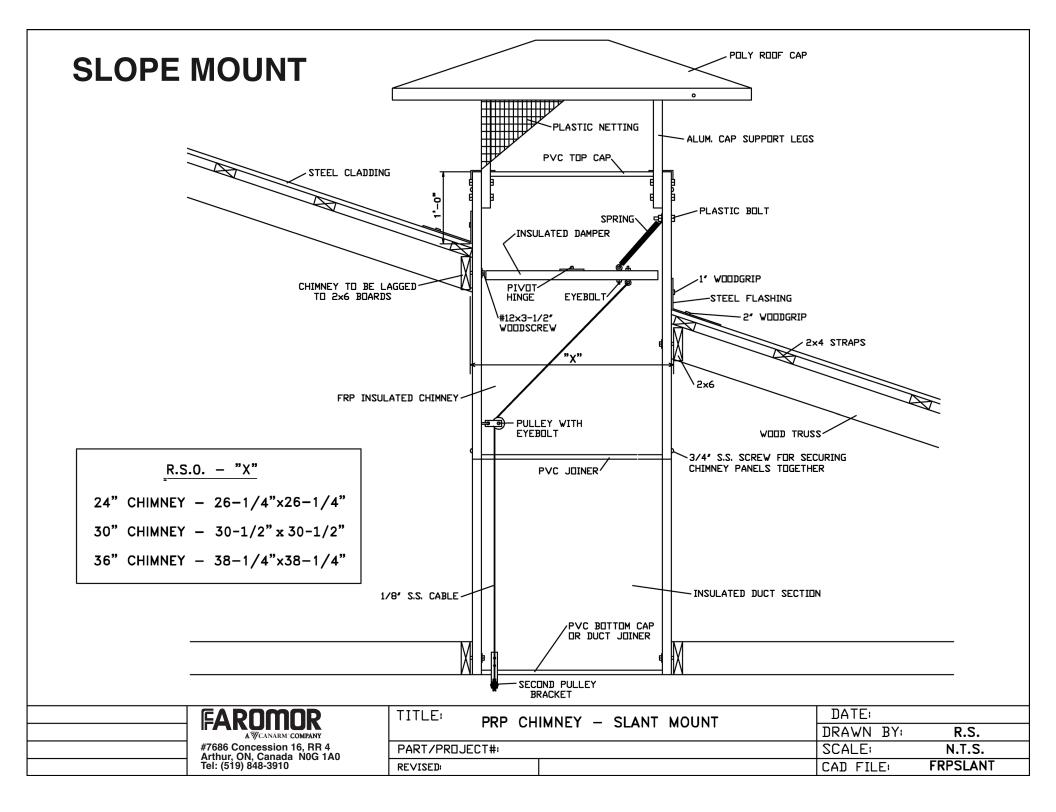
#7686 Concession 16, RR 4 Arthur, ON, Canada N0G 1A0 Tel: (519) 848-3910 TITLE:

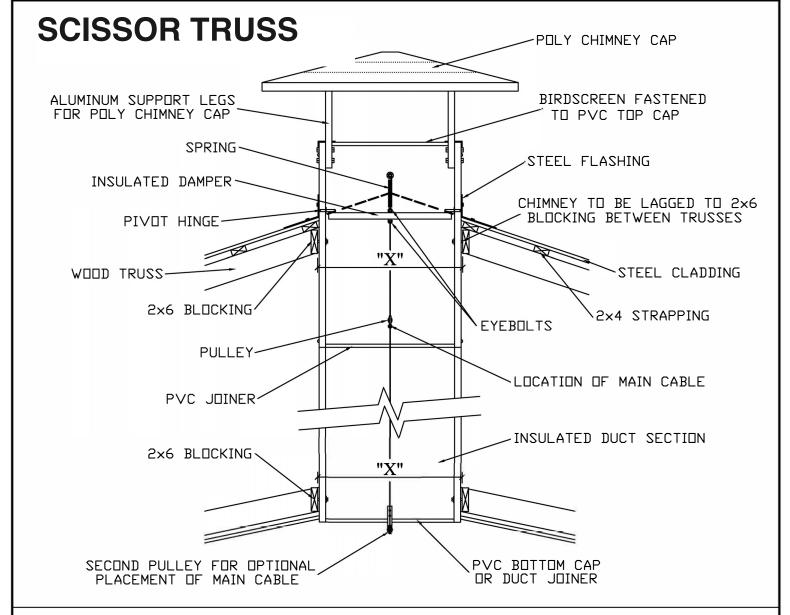
RIDGE MOUNTED PRP CHIMNEY IN OPEN CEILING

PROJECT / OWNER:

DRAWN: FEBRUARY 2004

DWG. FILE: 05-FRP-RIDGE-OPEN





## RIDGE VIEW OF PRP CHIMNEY WITH INSULATED, SLOPED CEILING

FRAMING DPENING		NOTES:	
CHIMNEY SIZE:	ROUGH SIZE OPENING ("X")	FASTEN CHIMNEYS INTO PLACE USING #12 x 3 1/2" LONG WOOD SCREWS	
24" PRP CHIMNEY 30" PRP CHIMNEY 36" PRP CHIMNEY	26-1/4"×26-1/4" 30-1/2" × 30-1/2" 38-1/4"×38-1/4"	ABOVE DETAILS FOR SALES PURPOSES ONLY. SEE DETAILED FRAMING DRAWINGS FOR MORE INFORMATION.	
		•	

FAROMOR

A W CANARM' COMPANY

#7686 Concession 16, RR 4 Arthur, ON, Canada N0G 1A0 Tel: (519) 848-3910 TITLE:

RIDGE MOUNTED PRP CHIMNEY WITH INSULATED, SLOPED CEILING

PROJECT / OWNER:

DRAWN: FEBRUARY 2004

DWG. FILE: 05-FRP-RIDGE-SLOPED