





AX SERIES

Shutter mounted fans designed for industrial, commercial and farming applications.

The AX series exhaust fan is a sturdily constructed, direct drive, horizontal discharge fan that is typically used for general ventilation of factories, garages, warehouses and other industrial or commercial buildings. The AX fans are available in multiple single-speed variations as well as two-speed and variable speed models. The AX series housings are constructed of heavy duty aluminum with built in shutters that automatically open when the fan starts and gravity closes when the fan stops.

Some models now available with optional DC volt motor. Call for details.

SPECIFICATIONS

SINGLE	THREE PHASE	BLADE	RPM	HP (SINGLE	VOLTAGE (SINGLE	AMPS (FLA) (SINGLE	WEIGHT	dB(A)	C	FM @ STATI	C PRESSUR	E	FRAMING
PHASE	***	DIAMETER		PHASE)	PHASE)	PHASE)	(LBS)	@5 ft	0.00"	0.10"	0.125"	0.25"	DIMENSIONS
SINGLE SPE	ED - VARIAB	LE SPEED F.	ANS										
AX12-1V	AX12-1*	12"	1700	1/3	115/230	3.8/1.9	26	63	1650	1560	1525	1400	14" X 14"
AX12-1VHE	-	12"	1450	1/15	115	1.0	22	60	1350	1290	1275	1150	14" X 14"
X14-1V	AX14-1*	14"	1700	1/3	115/230	3.8/1.9	29	67	2170	2030	1950	1900	16" X 16"
X14-1VHE	-	14"	1450	1/15	115	1.0	25	64	1600	1525	1500	1300	16" X 16"
X16-1V	AX16-1*	16"	1700	1/3	115/230	3.8/1.9	30	68	2570	2470	2410	2260	18" X 18"
X16-1VHE	-	16"	1450	1/15	115	1.0	26	63	1850	1750	1700	1550	18" X 18"
X18-1V	AX18-1*	18"	1700	1/3	115/230	3.8/1.9	36	71	3150	3000	2900	2575	20" X 20"
X20-1V	AX20-1*	20"	1700	1/3	115/230	3.8/1.9	39	77	3620	3420	3340	3120	22" X 22"
X24-1V		24"	1100	1/3	115/230	4.4/2.2	43	72	5500	5400	5310	5100	26" X 26"
	AX24-1*	24"	1100	1/3			43	77	5500	5400	5310	5100	26" X 26"
SINGLE SPE	ED FANS	-								•			
AX12-2		12"	1625	1/4	115	2.7	27	63	1640	1540	1510	1390	14" X 14"
AX14-2		14"	1625	1/4	115	2.7	30	67	2170	2070	2030	1860	16" X 16"
AX16-2		16"	1625	1/4	115	2.7	31	68	2370	2270	2210	2060	18" X 18"
AX18-2		18"	1625	1/3	115	4.1	37	73	3200	3090	3040	2920	20" X 20"
AX20-2		20"	1625	1/3	115	4.1	39	77	3420	3220	3170	2920	22" X 22"
AX24-2		24"	1100	1/3	115	5.4	45	70	5000	4500	4300	3600	26" X 26"
AX30-2		30"	1100	1/3	115/230	4.4/2.2	72	82	8000	7000	6000	5000	33" X 33"
AX36-7	AX36-7M**	36"	850	1/2	115/230	6.6/3.3	88	72	10000	8500	8000	6200	39" X 39"
WO SPEED	FANS	*NOTE: 8	&10" models	feature a	cord & plug	and pull chain	control.						
*AX08		8"	1600/1300	25W	115	0.2	13	48	360/292	270/150	230/110	-	12"x12"
*AX10		10"	1480/1150	60W	115	0.5	15	55	500/388	420/300	400/250	-	12"x12"
AX12-3		12"	1725/1140	1/4	115	3.4	27	64	1670/1100	1600/950	1575/900	1450/625	14" X 14"
AX14-3		14"	1725/1140	1/4	115	3.4	31	67	2190/1440	2080/1325	2000/1300	1950/850	16" X 16"
AX16-3		16"	1725/1140	1/4	115	3.4	34	69	2580/1770	2480/1620	2430/1560	2270/1020	18" X 18"
AX18-3		18"	1725/1140	1/3	115	5.5/2.9	38	74	3200/2310	3050/2030	2950/1960	2625/1750	20" X 20"
AX20-3		20"	1725/1140	1/3	115	5.5/2.9	41	77	3640/2420	3440/2270	3360/2210	3140/1890	22" X 22"

SINGLE SPEED EXPLOSION PROOF FANS (Explosion Proof Motors are DIVISION 1 - CLASS 1 - GROUP C & D and CLASS 2 - GROUP F & G)

Class I, Group C - Atmospheres containing ethyl ether, ethylene, gases or vapors of equivalent hazard.

Class I, Group D - Atmospheres such as acetone, ammonia, benzene, butane, cyclopropane, ethanol, gasoline, hexane, methane, natural gas, naphtha, propane, or gases o apors of equivalent hazard.

Class II Group F - Atmospheres containing carbonaceous dust, including carbon black, charcoal, coal, or coke dusts that have more than 8% total entrapped volatiles, or ists that have been sensitized by other materials so that they present an explosion hazard

AX12-4	AX12-4*	12"	1725	1/3	115/230	6.6/3.3	49	63	1670	1600	1575	1450	14" X 14"
AX14-4	AX14-4*	14"	1725	1/3	115/230	6.6/3.3	49	67	2190	2080	2000	1950	16" X 16"
AX16-4	AX16-4*	16"	1725	1/3	115/230	6.6/3.3	51	68	2580	2480	2430	2270	18" X 18"
AX18-4	AX18-4*	18"	1725	1/3	115/230	6.6/3.3	56	73	3200	3050	2950	2625	20" X 20"
AX20-4	AX20-4*	20"	1725	1/3	115/230	6.6/3.3	57	77	3640	3440	3360	3140	22" X 22"
AX24-4	AX24-4*	24"	1725	1/3	115/230	6.6/3.3	57	77	5520	5410	5330	5130	26" X 26"

0.00

AA44-1	72	030	٠ ا	230	0	122	0-7	13100	0.00	1.5	
**NOTE: /	AX36-7N	∕l is only	y ava	ilable i	n 208-2	230/460	volt for	r three pha	ase app	olicatio	ns.
Other vol	tages in	single o	or thr	ee pha	se are	available	50H	7 voltages	s are av	/ailable	<u>د</u>

WEIGHT dB(A)

@5 ft

CFM внр FEI

(LBS)

11860 0.92 1.42 1.03 11400 0.92 1.43 1.04 8800 *These models are not cETLus certified.

(KW)

CEM @ STATIC PRESSURE

CFM

0.10"

ВНР FEI

For three phase motors, substitute "*" with "M" for 230/460 volt or "P" for 575 volt. For full performance data consult our Delair software - www.canarm.com/delair

FEPact

(KW)

CFM

0.125

внр FEI

Consult factory.

AMPS

(FLA)

DIMENSIONS

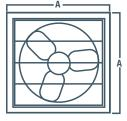
BLADE

DIA.

(SINGLE

PHASE)

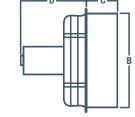
MODEL	Α	В	С	D		
MODEL	A	P .	5		AX-4~	
AX08	14 3/4"	11 3/4"	5"	3 7/8"	-	
AX10	14 3/4"	11 3/4"	5"	3 7/8"	-	
AX12	16 3/4"	13 3/4"	5"	11"	13 3/4"	
AX14	18 3/4"	15 3/4"	5"	11"	13 3/4"	
AX16	20 3/4"	17 3/4"	5"	11"	13 3/4"	
AX18	22 3/4"	19 3/4"	5"	12"	14"	
AX20	24 3/4"	21 3/4"	5"	12"	14"	
AX24	28 3/4"	25 3/4"	5"	12"	13 3/4"	
AX30	35 1/4"	32 3/4"	5"	13"	-	
AX36	41 1/4"	38 3/4"	5"	12"	-	
AX42	47 3/4"	44 3/4"	5"	11"	-	



FEPact

(KW)

CFM



~ Explosion Proof Motor, 50 Hz or 3 phase

FEATURES

- Sturdily constructed from all-aluminum extrusions.
- 8" 24" models have heavy wire chrome plated OSHA guards on intake side of fan.
- 30", 36" & 42" models have grey powder coated guards.
- Totally enclosed air over motor with overload protection.
- · Ships fully assembled.
- Fans up to 24" can ship via **UPS**

NOTE: 8 &10" models feature a cord & plug and pull chain control.

ACCESSORIES

- Speed controls
- Thermostats
- Front guard
- Weather hoods

0.25"

внр FEI

For a complete listing on all available accessories, see Accessories for AX & P Series page.

For a complete listing of all available hoods, see Hoods page.

For all available control options, see Controls & Thermostats section.

(KW)

FRAMING

FEPact DIMENSIONS

1.0	

EXPLOSION PROOF MOTOR



ACCESSORIES FOR AX & P SERIES FANS

FRONT GUARD FOR AX & P SERIES

• 18 gauge galvanized 3/4" expanded metal screen, 6" deep.



FITS FAN	MODEL	WEIGHT (LBS)
8"	XFG8-10	6
10"	XFG8-10	6
12"	XFG12	6
14"	XFG14	8
16"	XFG16	9
18"	XFG18	10
20"	XFG20	10
24"	XFG24	13
30"	XFG30	TBA
36"	XFG36	TBA

PANEL SLEEVES FOR P SERIES

• Sleeves are 9 1/2" deep.



FITS FAN	MODEL	WEIGHT (LBS)
8"	PSL08	14
10"	PSL10	14
12"	PSL12	14
14"	PSL14	14
16"	PSL16	14
18"	PSL18	15
20"	PSL20	19
24"	PSL24	23
30"	PSL30	26
36"	PSL36	30

REPLACEMENT GUARDS



FITS FAN	MODEL	DESCRIPTION	WEIGHT (LBS)
8"	R-2X115	8" - 10" OSHA motor mount	3
10"	R-2X115	8" - 10" OSHA motor mount	3
12"	R-2X116	12" OSHA motor mount	3
14"	R-2X117	14" - 16" OSHA motor mount	4
16"	R-2X117	14" - 16" OSHA motor mount	4
18"	R-2X118	18" - 20" OSHA motor mount	5
20"	R-2X118	18" - 20" OSHA motor mount	5
24"	R-2X119	24" OSHA motor mount	7
30"	R-2X113	30" OSHA motor mount	8
36"	R-2X114	36" OSHA motor mount	9

MOTORIZED & GRAVITY DAMPERS FOR FRESH AIR INTAKE



MOTORIZED DAMPER

FITS FAN	MODEL#				
IIISTAN	MOTORIZED DAMPERS	BACK DRAFT DAMPERS			
8"	SX3210X10	SR3210X10			
10"	SX3210X10	SR3210X10			
12"	SX3212X12	SR3212X12			
14"	SX3214X14	SR3214X14			
16"	SX3216X16	SR3216X16			
18"	SX3218X18	SR3218X18			
20"	SX3220X20	SR3220X20			
24"	SX3224X24	SR3224X24			
30"	SX3230X30	SR3230X30			
36"	SX3236X36	SR3236X36			

The Motorized dampers listed above are 110/230V. For 24V AC, replace X with Z.



BACK DRAFT DAMPER




HOODS




GH GALVANIZED HOODS

- · Economical shipping.
- Easy to assemble, galvanized hood.
- No screens.



GH KNOCK DOWN HOODS

- Easy to assemble, galvanized hood.
- Includes bird screen.



WHA HOODS

- For AX fans.
- Shipped fully assembled.
- 18 gauge galvanized weather hoods complete with bird screen.
- Optional insect screen available. Consult factory.




WHP HOODS

- For Panel fans.
- 18 gauge galvanized weather hoods complete with bird screen.
- Optional insect screen available. Consult factory.



INTAKE & EXHAUST HOODS

- Shipped fully assembled.
- 18 gauge galvanized weather hoods complete with bird screen.



PLASTIC HOODS

- Rugged, grey plastic hood.
- No screens.

HOOD	DIME	NSIONS	APPROX.	
MODEL	INSIDE DIMENSIONS	OUTSIDE DIMENSIONS	WEIGHT (LBS)	FANS THAT WILL FIT
GH GALVA	ANIZED HOODS			
GH-XF12-M	14.75"W X 14.0"H	18"W X 15.75"H	4	XF12 / XB12 / SD8 / SD10 / AX8 / AX10 / AX12
GH-XF16-M	18.75"W 17.75"H	22"W X 19.75"H	7	XF16 / XB12 / HV12 / HVA12 / ADD12 / DDP12 / DDS12 / SD12-14 / AX14-16
GH-XF20-M	22.75"W X 22"H	26"W X 23.75"H	9	XF20 / XB14 / XB16 / HV14-16 / HVA14-16 ADD14-16 / DDP14-16 / DDS14-16 /
GH-XF24-M	26.75"W 26"H	29"W X 27.25"H	12	SD16-18 / AX18-20 XFS24
	KDOWN HOODS	25 W X 27.25 11	12	XI 324
GH-KD24	31.65"W X 31.66"H	34.65"W X 34.69"H	31	XB24 / HV24 / HVA24 / ADD24 / DDP24/ DDS24 / SD24 / AX24
GH-KD36	43.62"W X 43.93"H	46.62"W X 46.82"H	75	XB30-36 / HV30-36 / HVA30-36 / ADD30-36 / DDS30-36 / SD30-36 / AX30-36 / AX42
GH-KD48	55.62"W X 55.25"H	58.62"W X 58.82"H	TBA	XB42-48 / HV42-48 / HVA42-48 / ADD42-48 / DDS42-48 / SD42 / AX42
GH-KD60	69.76"W X 69.92"H	72.76"W X 72.95"H	TBA	XB54-60 / HV54-60 / HVA54-60 / ADD54-60
WHA HOO	DS			
WHA8-10	12.11"W X 12.11"H	-	13	AX08-10, SD8
WHA12	14.05"W X 14.05"H	-	16	AX12, SD10
WHA14	16.11"W X 16.11"H	-	22	AX14, SD12
WHA16	18.11"W X 18.11"H	-	26	AX16, SD14
WHA18	20.11"W X 20.11"H	-	29	AX18, SD16
WHA20	22.05"W X 22.05"H	-	31	AX20, SD18
WHA24	26.05"W X 26.05"H	-	47	AX24
WHA30	33.05"W X 33.05"H	-	59	AX30
WHA36	39.11"W X 39.11"H	=	76	AX36
WHP HOOI	DS			
WH8-10P	14.45"W x 14.45"H	-	20	P08 / P10
WH12P	17.40"W X 17.40"H	-	16	P12
WH14P	19.20"W X 19.20"H	-	24	P14
WH16P	21.20"W X 21.20"H	-	26	P16
WH18P	23.20"W X 23.20"H	-	29	P18
WH20P	25.20"W X 25.20"H	-	44	P20
WH24P	29.15"W X 29.15"H	-	44	P24
WH30P	35.65"W X 35.65"H	-	60	P30
WH36P	41.65"W X 41.65"H	-	77	P36
EXHAUST	/ INTAKE / WEATHI	ER HOODS		
EH12	16.55"W X 16.55"H	-	9	XF12 / SD8-12 / AX8-14 / XB12 / HV12 / HVA12 / ADD12 / DDP12/ DDS12
EH14	18.60"W X 18.60"H	-	15	XB14 / HV14 / HVA14 / ADD14 / DDP14/ DDS14 / SD14 / XF16 / AX16
EH16	20.60"W X 20.60"H	-	20	AX18 / SD16 / XB16 / HV16 / HVA16 / ADD16 / DDP16 / DDS16
EH18	22.55"W X 22.55"H	-	31	SD18 / XB18 / HV18 / HVA18 / ADD18 / DDP18 / DDS18 / XF20 / AX20
EH20	24.55"W X 24.55"H	-	44	SD20 / XB20 / XF24 / HV20 / HVA20 / ADD20 / DDP20 / DDS20
EH24	30.05"W X 30.05"H	-	60	SD24 / AX24 / XB24 / ADD24 / HV24 / HVA24 / DDP24 / DDS24
EH30	36.35"W X 36.35"H	-	72	SD30 / AX30 / XB30 / HV30 / HVA30 / ADD30 / DDS30 / JFHVA24
EH36	42.30"W X 42.30"H	-	104	SD36 / AX36 / XB36 / HV36 / HVA36 / ADD36 / DDS36 / JFHVA30
EH42	48.63"W X 48.63"H	-	163	XB42 / HV42 / HVA42 / ADD42 / DDS42 / JFHVA36 / SD42 / AX42
EH48	54.64"W X 54.64"H	-	TBA	XB48 / HV48 / HVA48 / ADD48 / DD\$48 / JFHVA42
EH54	61.20"W X 61.20"H	-	TBA	XB54 / HV54 / HVA54 / ADD54 / JFHVA48
EH60	69.39"W X 69.39"H	-	TBA	XB60 / HV60 / HVA60 / ADD60
PLASTIC H	10008			
HFP-18G	21.50"W X 21.75"H	-	9	S8 / S10 / S12 / S14 / S16 / S18V / AX08 / AX10 /AX12 / AX14 / AX16 / AX18
HFP-24G	27.50"W X 27.75"H	-	13	S20 / S24 AX20 / AX24